Spin-resolved Andreev levels and parity crossings in hybrid superconductor-semiconductor nanostructures

Eduardo J. H. Lee¹, Xiaocheng Jiang², Manuel Houzet¹, Ramón Aguado³, Charles M. Lieber² and Silvano De Franceschi¹*

The physics and operating principles of hybrid superconductor-semiconductor devices rest ultimately on the magnetic properties of their elementary subgap excitations, usually called Andreev levels. Here we report a direct measurement of the Zeeman effect on the Andreev levels of a semiconductor quantum dot with large electron g-factor, strongly coupled to a conventional superconductor with a large critical magnetic field. This material combination allows spin degeneracy to be lifted without destroying superconductivity. We show that a spin-split Andreev level crossing the Fermi energy results in a quantum phase transition to a spin-polarized state, which implies a change in the fermionic parity of the system. This crossing manifests itself as a zero-bias conductance anomaly at finite magnetic field with properties that resemble those expected for Majorana modes in a topological superconductor. Although this resemblance is understood without evoking topological superconductivity, the observed parity transitions could be regarded as precursors of Majorana modes in the long-wire limit.

hen a normal-type (N) conductor is connected to a superconductor (S), superconducting order can leak into it to give rise to pairing correlations and an induced superconducting gap. This phenomenon, known as the superconducting proximity effect, is also expected when the N conductor consists of a nanoscale semiconductor whose electronic states have a reduced dimensionality and can be tuned by means of electric or magnetic fields. This hybrid combination of superconductors and low-dimensional semiconductors offers a versatile ground for novel device concepts¹. Some examples include sources of spin-entangled electrons²⁻⁴, nanoscale superconducting magnetometers⁵ or recently proposed qubits based on topologically protected Majorana fermions⁶⁻⁸. Such concepts, which form an emerging domain between superconducting electronics and spintronics, rest on a rich and largely unexplored physics that involves both superconductivity and spin-related effects^{5,9-12}. Here we address this subject by considering the lowest dimensional limit where the N conductor behaves as a small quantum dot (QD) with a discrete electronic spectrum. In this case, the superconducting proximity effect competes with the Coulomb blockade phenomenon, which follows from the electrostatic repulsion among the electrons of the QD13. Although superconductivity privileges the tunnelling of Cooper pairs of electrons with opposite spin, and thereby favours QD states with even numbers of electrons and zero total spin (that is, spin singlets), the local Coulomb repulsion enforces a one-by-one filling of the QD, and thereby stabilizes not only even but also odd electron numbers.

To analyse this competition, let us consider the elementary case of a QD with a single, spin-degenerate orbital level. When the dot occupation is tuned to one electron, two ground states (GSs) are possible: a spin doublet (spin 1/2), $|D\rangle = |\uparrow\rangle$, $|\downarrow\rangle$, or a spin singlet (spin zero), $|S\rangle$, whose nature has two limiting cases. In the

large superconducting gap limit $(\Delta \to \infty)$, the singlet is superconducting like, $|S\rangle = -v^*|\uparrow\downarrow\rangle + u|0\rangle$, which corresponds to a Bogoliubov-type superposition of the empty state, $|0\rangle$, and the two-electron state, $|\uparrow\downarrow\rangle$. By contrast, in the strong coupling limit, where the QD-S tunnel coupling, $\Gamma_{\rm S}$, is much larger than Δ , the singlet state is Kondo-like, resulting from the screening of the local QD magnetic moment by quasiparticles in S. Even though the precise boundary between the superconducting-like and Kondo-like singlet states is not well-defined¹⁴, one can clearly identify changes in the GS parity, namely whether the GS is a singlet (fermionic even parity) or a doublet (fermionic odd parity), as we show here. The competition between the singlet and doublet states is governed by different energy scales: Δ , $\Gamma_{\rm S}$, the charging energy, U, and the energy, ε_0 , of the QD level relative to the Fermi energy of the S electrode (see Fig. 1a)^{14–23}. Previous works that address this competition focused either on Josephson supercurrents in S-QD-S devices 11,24 or on the subgap structure in S-QD-S or N-QD-S geometries²⁵⁻³³. Although the QD-S GS could be inferred in some of the above studies, a true experimental demonstration of the GS parity requires its magnetic properties to be probed.

Here we report a tunnel spectroscopy experiment that probes the magnetic properties of a QD–S system. With the aid of suitably large magnetic fields, we lifted the degeneracy of the spinful states (that is, $|D\rangle$) and measured the corresponding effect on the lowest-energy subgap excitations of the system (that is, $|D\rangle \leftrightarrow |S\rangle$ transitions). This experiment was carried out on a N–QD–S system, where the N contact is used as a weakly coupled tunnel probe. In this geometry, a direct spectroscopy of the density of states in the QD–S system is obtained through a measurement of the differential conductance, dI/dV, as a function of the voltage difference, V, between N and S. In such a measurement, an electrical current measured for $|V| < \Delta/e$ is carried by so-called Andreev reflection processes, each of which

¹SPSMS, CEA-INAC/UJF-Grenoble 1, 17 rue des Martyrs, 38054 Grenoble Cedex 9, France, ²Harvard University, Department of Chemistry and Chemical Biology, Cambridge, Massachusetts 02138, USA, ³Instituto de Ciencia de Materiales de Madrid, Consejo Superior de Investigaciones Científicas (CSIC), Sor Juana Inés de la Cruz 3, 28049 Madrid, Spain. *e-mail: silvano.defranceschi@cea.fr

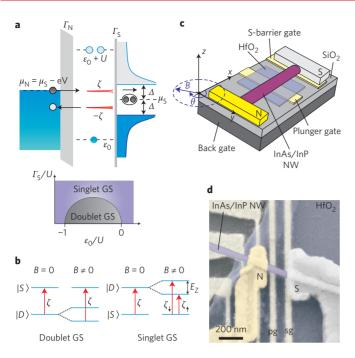


Figure 1 | Andreev levels in a hybrid N-QD-S system and device

description. a, The upper panel shows schematics of a N-QD-S device with asymmetric tunnel couplings to the normal metal (Au) and superconductor (V) leads, $\Gamma_{\rm N}$ and $\Gamma_{\rm S}$, respectively. Δ is the superconducting gap, U is the charging energy, μ_i is the chemical potential of the i lead and ε_0 is the QD energy level relative to $\mu_{\rm S}$ (in the $\Gamma_{\rm S} \to 0$ limit, the QD has zero, one or two electrons for ε_0 > 0, -U < ε_0 <0 or ε_0 < -U, respectively). The subgap peaks located at $\pm \zeta$ represent the Andreev levels. In tunnel spectroscopy measurements the alignment of μ_{N} to an Andreev level yields a peak in the differential conductance. This process involves an Andreev reflection at the QD-S interface, which transports a Cooper pair to the S lead and reflects a hole to the N contact. The qualitative phase $diagram^{16-19,21}$ (lower panel) depicts the stability of the magnetic doublet ($|D\rangle = |\uparrow\rangle$, $|\downarrow\rangle$) versus that of the spin singlet (|S\)). **b**, Low-energy excitations of the QD-S system and their expected evolution in a magnetic field, B. Doublet GS case (left): $|\uparrow\rangle$ is stabilized by B and Andreev levels related to the transition $|\uparrow\rangle \rightarrow |S\rangle$ are observed. Singlet GS case (right): at finite B, the excited spin-split states $|\uparrow\rangle$ and $|\downarrow\rangle$ give rise to distinct Andreev levels with energy ζ_{\uparrow} and ζ_{\downarrow} , respectively. $E_7 = |g| \mu_B B$ is the Zeeman energy, where |g| is the g-factor and $\mu_{\rm B}$ is the Bohr magneton. **c**, Device schematic: the N and S leads were made of Ti (2.5 nm)/Au (50 nm) and Ti (2.5 nm)/V (45 nm)/Al (5 nm), respectively. The QD system is tuned by means of three gates: a plunger gate, a barrier gate close to the S contact and a back gate. B is applied in the (x, y) device plane (x being parallel to the NW). **d**, Scanning electron micrograph of a N-QD-S device.

involves two single-electron transitions in the QD. For example, an electron entering the QD from N induces a single-electron transition from the QD GS, that is $|D\rangle$ or $|S\rangle$, to the first excited state (ES), that is $|S\rangle$ or $|D\rangle$, respectively. The ES relaxes back to the GS through the emission of an electron pair into the superconducting condensate of S and a second single-electron transition, which corresponds to the injection of another electron from N (the latter process is usually seen as the retroreflection of a hole into the Fermi sea of N). The just-described transport cycle yields a dI/dV resonance, that is an Andreev level, at $eV=\zeta$, where ζ is the energy difference between ES and the GS, that is between $|D\rangle$ or $|S\rangle$, or vice versa (see Fig. 1a). The reverse cycle, which involves the same excitations, occurs at $eV=-\zeta$ to yield a second Andreev level symmetrically positioned below the Fermi level.

In a magnetic field, the spin doublet splits because of the Zeeman effect. Remarkably, as Andreev levels are associated with low-energy

transitions between states with different parity, a corresponding splitting of the Andreev levels is expected only for a spin-singlet GS (Fig. 1b, right). In the case of a spin-doublet GS, the spin-flip transition does not generate any measurable subgap resonance, and the Zeeman splitting of $|D\rangle$ results simply in an increase of ζ (Fig. 1b, left). The main goal of this work is to reveal the Zeeman effect on the Andreev levels of a QD–S system and to investigate its experimental signatures as a function of the relevant energy scales and the corresponding GS properties.

We used devices based on single InAs/InP core/shell nanowires (NWs), where vanadium (gold) was used for the S (N) contact³⁴. A device schematic and a representative image are shown in Figs 1c,d, respectively. The fabricated vanadium electrodes showed $\Delta = 0.55$ meV and an in-plane critical magnetic field $B^x \approx 2 \text{ T}$ ($x \parallel \text{NW axis}$). The QD is naturally formed in the NW section between the S and N contacts. We found typical U values of a few millielectronvolts (that is, $U/\Delta \approx 3-10$). The QD properties are controlled by means of two bottom electrodes that cross the NW, labelled as plunger gate and S-barrier gate, and a back gate provided by the conducting Si substrate. To achieve the asymmetry condition $\Gamma_{\rm S}\gg\Gamma_N$ ($\Gamma_{\rm S}/\Gamma_{\rm N}\approx 100$), the S-barrier gate was positively biased at $V_{\rm sg}=2$ V. We used the plunger-gate voltage, $V_{\rm pg}$, to vary the charge on the QD, and the back-gate voltage, $V_{\mathrm{bg'}}$ to tune the tunnel coupling finely. Transport measurements were performed in a dilution refrigerator with a base temperature of 15 mK.

Figure 2 shows a series of $dI/dV(V_{pg}, V)$ measurements for three different $\Gamma_{\rm S}$. The top row refers to the weakest $\Gamma_{\rm S}$. In this case, the spanned $V_{\rm pg}$ range corresponds to a horizontal path in the phase diagram that goes through the doublet GS region (schematic on the right-hand side of the top row). Let us first consider the leftmost plot taken at magnetic field B = 0. On the left and right sides of this plot, the QD lies deep inside the singlet GS regime. Here the doublet ES approaches the superconducting gap edge to yield an Andreev-level energy $\zeta \approx \Delta$. By moving towards the central region, the two subgap resonances approach each other and cross at the singlet-doublet phase boundaries, where $\zeta = 0$. In the doublet GS regime between the two crossings, the subgap resonances form a loop structure with ζ maximal at the electron-hole symmetry point. Increasing $\Gamma_{\rm S}$ corresponds to an upwards shift in the phase diagram. The middle row in Fig. 2 refers to the case where $\Gamma_{\rm S}$ is just large enough to stabilize the singlet GS over the full $V_{\rm pg}$ range (schematic on the right-hand side of the middle row). At B=0, the Andreev levels approach the Fermi level without crossing it. A further increase in $\Gamma_{\rm S}$ leads to a robust stabilization of the singlet GS (bottom row). This corresponds to a horizontal path well above the doublet GS region (schematic on the right-hand side of the bottom row). At zero field, the subgap resonances remain distant from each other, coming to a minimal separation at the electron-hole symmetry point ($\varepsilon_0 = -U/2$).

We now turn to the effect of B on the Andreev levels (second and third columns in Fig. 2, *B* along *x*). Starting from the weak coupling case (top row), a field-induced splitting of the subgap resonances appears, yet only in correspondence with a singlet GS. This is because these resonances involve excitations between states of different parity. For a singlet GS, the spin degeneracy of the doublet ES is lifted by the Zeeman effect, which results in two distinct excitations (see Fig. 1b). By contrast, for a doublet GS, no subgap resonance stems from the $|\uparrow\rangle \rightarrow |\downarrow\rangle$ excitation, because these two states have the same (odd) number of electrons. The energy of the only visible Andreev level associated with the $|\uparrow\rangle \rightarrow |S\rangle$ transition increases with B. The formation of a loop structure in the third panel of the middle row shows that a quantum phase transition (QPT) from a singlet to a spin-polarized GS can be induced by B when the starting ζ is sufficiently small. Importantly, this QPT is indicative of a change in the fermion parity of the GS. In the

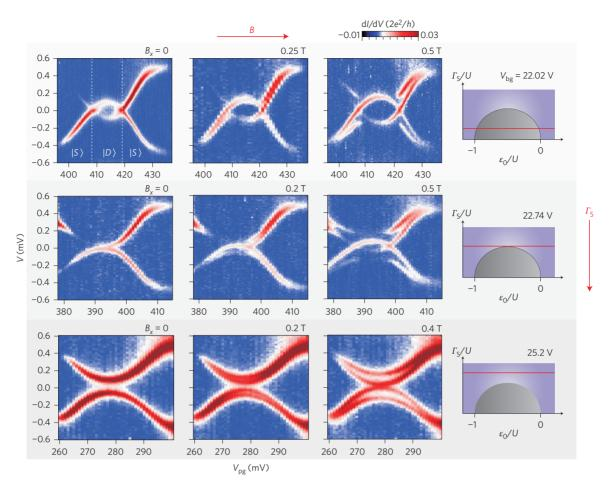


Figure 2 | Andreev levels in different coupling regimes and their magnetic-field dependence. Experimental plots of dI/dV versus $(V_{pg'}V)$ for different QD-S couplings, Γ_S (increasing from top to bottom) and magnetic fields parallel to the NW axis (B_x) increasing from left to right). Along the V_{pg} range of the top-left panel, the system GS changes from singlet $(|S\rangle)$ to doublet $(|D\rangle)$ and back to singlet, following the red trajectory in the qualitative diagram on the right side of the same row. We found that increasing V_{bg} resulted in larger Γ_S , which thereby leads to an upwards shift in the phase diagram. Eventually, the red trajectory is pushed into the singlet region (mid and bottom diagrams). Experimentally, this results in the disappearance of the doublet GS loop structure, as shown in the middle and bottom panels of the first column. The second and third columns show the B evolution of the Andreev levels in the three coupling regimes. For relatively weak coupling (top row), the Andreev levels for a singlet GS split because of the Zeeman effect, whereas those for a doublet GS simply move apart. At intermediate coupling (middle row), B induces a QPT from a singlet to a spin-polarized GS, as denoted by the appearance of a loop structure (middle row, third panel). At the largest coupling (bottom row), the Zeeman splitting of the Andreev levels is clearly visible over all the V_{pg} range. The splitting is gate dependent with a maximum in the central region.

bottom row, Zeeman-split Andreev levels can be seen all over the spanned $V_{\rm pg}$ range. At $B_x=0.4~\rm T$ (third panel), the inner levels overlap at the Fermi level, which indicates a degeneracy between the $|\uparrow\rangle$ and $|S\rangle$ states. The full phenomenology explained above is reproduced qualitatively by a self-consistent Hartree–Fock treatment of a N–QD–S Anderson model (see Supplementary Information), which thus supports our interpretation in terms of spin-resolved Andreev levels and a QPT.

Interestingly, the splitting of Andreev levels appears to be gate dependent. It tends to vanish when the system is pushed deep into the singlet GS, and it is maximal near the phase boundaries. To further investigate this behaviour, we measured $\mathrm{d}I/\mathrm{d}V(B,V)$ for fixed values of V_{pg} . These measurements were carried out on a second similar device (see Supplementary Information). The right panel of Fig. 3b displays the B_x dependence of the subgap resonances measured at position 1 in Fig. 3a. Initially, the energy of the Andreev levels increases, as expected for a doublet GS (Fig. 3b, left panel). From a linear fit of the low-field regime, that is $\zeta(B_x) = \zeta(0) + E_Z/2$, where $E_Z = |g_x|\mu_B B_x$ is the Zeeman energy and μ_B is the Bohr magneton, we obtain a g-factor $|g_x| \approx 5.6$. For $B_x > 0.7$ T, the field-induced closing of the gap bends the Andreev levels down to

zero energy. Finally, above the critical field, a split Kondo resonance is observed, from which $|g_r| \approx 5.5$ is estimated, consistent with the value extracted from the Andreev level evolution. The right panel of Fig. 3c displays a similar measurement taken at position 2 in Fig. 3a, where the GS is a singlet. The splitting of the Andreev levels is clearly asymmetric. The lower level decreases to zero according to a linear dependence, $\zeta_{\uparrow}(B_x) = \zeta(0) - E_Z/2$, with $|g_x| \approx 6.1$, which is close to the value measured in the normal state. The higher energy level, however, exhibits a much weaker field dependence. Both the nonlinear field dependence for $B_r > 0.7$ T in Fig. 3b and the asymmetric splitting in Fig. 3c can be explained in terms of a level-repulsion effect between the Andreev levels and the continuum of quasiparticle states. This interpretation is corroborated by numerical and analytical modelling, as discussed in the Supplementary Information. In the right panel of Fig. 3c, the inner subgap resonances cross around 1.5 T, which denotes a field-induced QPT where the GS fermion parity changes from even to odd. Above this field, however, they remain pinned as a zero-bias peak (ZBP) up to $B_c^x \approx 2$ T. This peculiar behaviour can be attributed to the level-repulsion effect discussed above, in combination with the rapid shrinking of Δ with B_r .

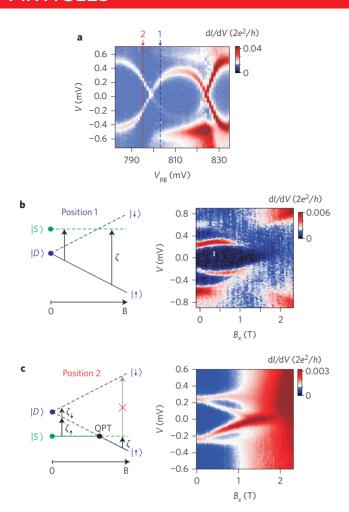


Figure 3 | Magnetic-field evolution of the Andreev levels at fixed gate voltage and the level-repulsion effect. a, $dl/dV(V_{pg'}V)$ measurement at B=0 corresponding to a singlet-doublet-singlet sweep. b, The left panel shows the qualitative B evolution of the low-energy states of a QD-S system as expected for a doublet GS. The corresponding experimental data measured at position 1 in $\bf a$ are shown on the right. ζ increases linearly with B until it approaches the edge of the superconducting gap. The levels then move towards zero following the B suppression of Δ . $\bf c$, Same as $\bf b$, but for a singlet GS. The experimental plot in the right panel was taken at position 2 in $\bf a$. It shows an asymmetric splitting of the ζ_{\uparrow} and ζ_{\downarrow} peaks. The weak B dependence of ζ_{\downarrow} results from the level repulsion between $|\downarrow\rangle$ and the continuum of quasiparticle states above Δ .

To observe a clear B-induced QPT from a singlet to a spin-polarized GS, we reduced $\zeta(0)$ by tuning $V_{\rm pg}$ closer to the singlet-doublet crossing in Fig. 3a. The corresponding data are shown in Fig. 4a. Contrary to the case of Fig. 3c, the Andreev level splitting is rather symmetric, owing to the reduced importance of the level-repulsion effect at energies far from Δ . The inner subgap resonances split again after the QPT, which occurs now at $B_x\approx 0.5$ T. As expected, the outer subgap resonances are abruptly suppressed above this QPT field (Fig. 3c, left panel). The suppression is not complete though, which suggests a partial population of the $|S\rangle$ ES, possibly favoured by thermal activation.

The ZBP at the QPT appear to extend on a sizable field range $\Delta B_x \approx 150$ mT. This range is consistent with the $\Gamma_{\rm N}$ -dominated lifetime broadening of the Andreev levels, that is $|g_x|\mu_{\rm B}\Delta B_x\approx$ peak width ≈ 50 $\mu{\rm eV}$. In Fig. 4b we show how the ZBP depends on the in-plane B angle, θ , relative to the NW axis. As θ varies from 0 to $\pi/2$, the ZBP splits into two peaks with smaller height. This angle dependence is an effect of the g-factor anisotropy. For

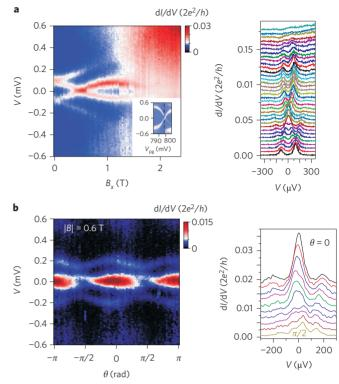


Figure 4 | Magnetic-field induced QPT and angle anisotropy. a, The left panel shows dI/dV(B,V) taken at the position of the vertical line in the inset (same device as in Fig. 3). The right panel shows line traces at equally spaced B values as extracted from the data in the left panel (each shifted by $0.005 \times 2e^2/h$). The QPT induced by the field is observed as a ZBP that extends over a B range of about 150 mT. This apparently large extension is a consequence of the finite width of the Andreev levels. **b**, dI/dV(V) traces taken with |B| = 0.6 T, at different angles. This field magnitude corresponds to the QPT field when B is aligned to the NW axis at $\theta = 0$. Owing to the g-factor anisotropy, the ZBP associated with the QPT is split and suppressed when B is rotated away from the NW axis. The peak splitting has a maximum at $\theta = \pi/2$.

 $\theta=\pi/2$, we find a *g*-factor $|g_y|\approx 3$, that is a factor of two smaller than for $\theta=0$ (see Supplementary Information). As a result, the QPT only occurs at a higher field $(B_{\mathrm{QPT}}^y\approx 1~\mathrm{T})$, see Supplementary Information), and the split peaks correspond to ζ_\uparrow transitions on the singlet-GS side. Figure 4b also shows a pair of small outer peaks associated with the ζ_\downarrow transitions. Their oscillatory position is also because of *g*-factor anisotropy.

The B dependences discussed above mimic some of the signatures expected for Majorana fermions in hybrid devices^{7,8,35-43}. A ZBP extending over a sizable B range is observed for $\theta=0$, and it is suppressed for $\theta=\pi/2$, that is when B is presumably aligned to the Rashba spin-orbit field, B_{SO} (refs 39,40). Although in Fig. 4 the field extension of the ZBP is limited by the ratio between the Andreev-level linewidth and the g-factor, Fig. 3c shows a ZBP extending over a much larger B range. This stretching effect is linked to the field-induced suppression of Δ and the consequently enhanced level repulsion with the continuum of quasiparticle states. In larger QDs or extended NWs, a similar level-repulsion effect may also arise from other Andreev levels present inside the gap^{35,36,38,44}.

A more detailed discussion of the relation between the results of this work and existing experiments on Majorana fermions is given in Supplementary Section VII. Interestingly, a recent study has shown that zero-energy crossings of Andreev levels associated with a change in the GS parity, similar to those presented here, adiabatically evolve towards zero energy Majorana modes on increasing the NW length to the infinite-length limit⁴⁴. This evolution might be investigated experimentally in semiconductor–NW systems by studying the *B* evolution of Andreev levels in NWs of increasing length. Along similar lines, recent proposals discuss the possibility of a gedanken experiment to investigate the short-to-long wire evolution in chains of magnetic impurities deposited on superconducting surfaces^{45–49}. In such proposals, the Yu–Shiba–Rusinov bound states induced by the individual magnetic impurities (similar to the Andreev levels discussed here) evolve towards a band when the length of the chain increases and may ultimately lead to Majorana modes localized at the edges of the atom chain.

Methods

Device fabrication. The N–QD–S devices used in this study were based on individual InAs/InP core/shell NWs grown by thermal evaporation 50 (diameter $\sim\!30$ nm, shell thickness $\sim\!2$ nm). The NWs were deposited onto Si/SiO $_2$ substrates on which arrays of thin metallic striplines (Ti (2.5 nm)/Au (15 nm), width $\sim\!50$ nm) covered by a 8 nm thick atomic layer deposition HfO $_2$ film had been processed previously. During the measurements, the degenerately doped Si substrate was used as a global backgate, whereas the striplines were used as local gates. Normal metal (Ti (2.5 nm)/Au (50 nm)) and superconductor (Ti (2.5 nm)/V (45 nm)/Al (5 nm)) leads were incorporated into the devices by means of standard e-beam lithography techniques (lateral separation $\sim\!200$ nm).

Received 17 May 2013; accepted 11 November 2013; published online 15 December 2013

References

- De Franceschi, S., Kouwenhoven, L. P., Schönenberger, C. & Wernsdorfer, W. Hybrid superconductor-quantum dot devices. *Nature Nanotechnol.* 5, 703-711 (2010)
- Hofstetter, L., Csonka, S., Nygård, J. & Schönenberger, C. Cooper pair splitter realized in a two-quantum-dot Y-junction. *Nature* 461, 960–963 (2009).
- Herrmann, L. G. et al. Carbon nanotubes as Cooper pair splitters. Phys. Rev. Lett. 104, 026801 (2010).
- Das, A. et al. High-efficiency Cooper pair splitting demonstrated by two-particle conductance resonance and positive noise cross-correlation. Nature Commun. 3, 1165 (2012)
- Cleuziou, J., Wernsdorfer, W., Bouchiat, V., Ondarcuhu, T. & Monthioux, M. Carbon nanotube superconducting quantum interference device. *Nature Nanotechnol.* 1, 53–59 (2006).
- Sau, J. D., Lutchyn, R. M., Tewari, S. & Sarma, S. D. Generic new platform for topological quantum computation using semiconductor heterostructures. *Phys. Rev. Lett.* 104, 040502 (2010).
- Lutchyn, R. M., Sau, J. D. & Sarma, S. D. Majorana fermions and a topological phase transition in a semiconductor–superconductor. *Phys. Rev. Lett.* 105, 077001 (2010).
- 8. Oreg, Y., Refael, G. & von Oppen, F. Helical liquids and Majorana bound states in quantum wires. *Phys. Rev. Lett.* **105**, 177002 (2010).
- van Dam, J. A., Nazarov, Y. V., Bakkers, E. P. A. M., De Franceschi, S. & Kouwenhoven, L. P. Supercurrent reversal in quantum dots. *Nature* 442, 667–670 (2006).
- Buitelaar, M. R., Nussbaumer, T. & Schönenberger, C. Quantum dot in the Kondo regime coupled to superconductors. Phys. Rev. Lett. 89, 256801 (2002).
- 11. Jorgensen, H. I., Novotny, T., Grove-Rasmussen, K., Flensberg, K. & Lindelof, P. E. Critical current $0-\pi$ transition in designed Josephson quantum dot junctions. *Nano Lett.* **7**, 2441–2445 (2007).
- 12. Maurand, R. et al. First-order $0-\pi$ quantum phase transition in the Kondo regime of a superconducting carbon nanotube quantum dot. Phys. Rev. X 2, 011009 (2012).
- Doh, Y. J., De Franceschi, S., Bakkers, E. P. A. M. & Kouwenhoven, L. P. Andreev reflection versus Coulomb blockade in hybrid semiconductor nanowire devices. *Nano Lett.* 8, 4098–4102 (2008).
- Yamada, Y., Tanaka, Y. & Kawakami, N. Interplay of Kondo and superconducting correlations in the nonequilibrium Andreev transport through a quantum dot. *Phys. Rev. B* 84, 075484 (2011).
- Glazman, L. I. & Matveev, K. Resonant Josephson current through Kondo impurities in a tunnel barrier. JETP Lett. 49, 659 (1989).
- Rozhkov, A. V. & Arovas, D. P. Josephson coupling through a magnetic impurity. Phys. Rev. Lett. 82, 2788–2791 (1999).
- 17. Vecino, E., Martín-Rodero, A. & Yeyati, A. L. Josephson current through a correlated quantum level: Andreev states and π junction behavior. *Phys. Rev. B* **68**, 035105 (2003).

- Oguri, A., Tanaka, Y. & Hewson, A. C. Quantum phase transition in a minimal model for the Kondo effect in a Josephson junction. *J. Phys. Soc. Jpn* 73, 2494–2504 (2004).
- Bauer, J., Oguri, A. & Hewson, A. C. Spectral properties of locally correlated electrons in a Bardeen–Cooper–Schrieffer superconductor. *J. Phys. Condens. Matter* 19, 486211 (2007).
- Choi, M. S., Lee, M., Kang, K. & Belzig, W. Kondo effect and Josephson current through a quantum dot between two superconductors. *Phys. Rev. B* 70, 020502(R) (2004).
- Meng, T., Florens, S. & Simon, P. Self-consistent description of Andreev bound states in Josephson quantum dot devices. *Phys. Rev. B* 79, 224521 (2009).
- Domański, T., Donabidowicz, A. & Wysokiński, K. I. Meservey–Tedrow–Fulde effect in a quantum dot embedded between metallic and superconducting electrodes. *Phys. Rev. B* 78, 144515 (2008).
- Futterer, D., Świeboddzinski, J., Governale, M. & König, J. Renormalization effects in interacting quantum dots coupled to superconducting leads. *Phys. Rev. B* 87, 014509 (2013).
- Kanai, Y. et al. Electrical control of Kondo effect and superconducting transport in a side-gated InAs quantum dot Josephson junction. Phys. Rev. B 82, 054512 (2010).
- 25. Sand-Jespersen, T. et al. Kondo-enhanced Andreev tunneling in InAs nanowire quantum dots. Phys. Rev. Lett. 99, 126603 (2007).
- 26. Eichler, A. et al. Even-odd effect in Andreev transport through a carbon nanotube quantum dot. Phys. Rev. Lett. 99, 126602 (2007).
- Pillet, J. D. et al. Andreev bound states in supercurrent-carrying carbon nanotubes revealed. Nature Phys. 6, 965–969 (2010).
- Deacon, R. S. et al. Tunneling spectroscopy of Andreev energy levels in a quantum dot coupled to a superconductor. Phys. Rev. Lett. 104, 076805 (2010).
- 29. Dirks, T. et al. Transport through Andreev bound states in a graphene quantum dot. *Nature Phys.* 7, 386–390 (2011).
- Lee, E. J. H. et al. Zero-bias anomaly in a nanowire quantum dot coupled to superconductors. Phys. Rev. Lett. 109, 186802 (2012).
- Chang, W., Manucharyan, V. E., Jespersen, T. S., Nygåard, J. & Marcus, C. M. Tunneling spectroscopy of quasiparticle bound states in a spinful Josephson junction. *Phys. Rev. Lett.* 110, 217005 (2013).
- Pillet, J. D., Joyez, P., Zitko, R. & Goffman, M. F. Tunneling spectroscopy of a single quantum dot coupled to a superconductor: from Kondo ridge to Andreev bound states. *Phys. Rev. B* 88, 045101 (2013).
- Kumar, A. et al. Temperature dependence of Andreev spectra in a superconducting carbon nanotube quantum dot. Preprint at http://lanl.arXiv.org/1308.1020v1 (2013).
- 34. Giazotto, F. *et al.* A Josephson quantum electron pump. *Nature Phys.* 7, 857–861 (2011).
- 35. Prada, E., San-Jose, P. & Aguado, R. Transport spectroscopy of N–S nanowire junctions with Majorana fermions. *Phys. Rev. B* **86**, 180503(R) (2012).
- Rainis, D., Klinovaja, J. & Loss, D. Towards a realistic transport modeling in a superconducting nanowire with Majorana fermions. *Phys. Rev. B* 87, 024515 (2013).
- Sarma, S. D., Sau, J. D. & Stanescu, T. D. Splitting of the zero-bias conductance peak as smoking gun evidence for the existence of the Majorana mode in a superconductor-semiconductor nanowire. *Phys. Rev. B* 86, 220506(R) (2012).
- Liu, J., Potter, A. C., Law, K. T. & Lee, P. A. Zero-bias peaks in the tunneling conductance of spin-orbit-coupled superconducting wires with and without Majorana end-states. *Phys. Rev. Lett.* 109, 267002 (2012).
- Mourik, V. et al. Signatures of Majorana fermions in hybrid superconductorsemiconductor nanowire devices. Science 336, 1003–1007 (2012).
- Das, A. et al. Zero-bias peaks and splitting in an Al-InAs nanowire topological superconductor as a signature of Majorana fermions. *Nature Phys.* 8, 887–895 (2012).
- 41. Deng, M. T. et al. Anomalous zero-bias conductance peak in a Nb-InSb nanowire-Nb hybrid device. Nano Lett. 12, 6414-6419 (2012).
- Finck, A. D. K., van Harlingen, D. J., Mohseni, P. K., Jung, K. & Li, X. Anomalous modulation of a zero-bias peak in a hybrid nanowiresuperconductor device. *Phys. Rev. Lett.* 110, 126406 (2012).
- Churchill, H. O. H. et al. Superconductor-nanowire devices from tunnelling to multi-channel regime: zero-bias oscillations and magnetoconductance crossover. Phys. Rev. B 87, 242401(R) (2013).
- Stanescu, T. D., Lutchyn, R. M. & Sarma, S. D. Dimensional crossover in spinorbit-coupled semiconductor nanowires with induced superconducting pairing. *Phys. Rev. B* 87, 094518 (2013).
- Nadj-Perge, S., Drozdov, I. K., Bernevig, B. A. & Yazdani, A. Proposal for realizing Majorana fermions in chains of magnetic atoms on a superconductor. *Phys. Rev. B* 88, 020407(R) (2013).
- Klinovaja, J., Stano, P., Yazdani, A. & Loss, D. Topological superconductivity and Majorana fermions in RKKY systems. *Phys. Rev. Lett.* 111, 186805 (2013).
- Vazifeh, M. M. & Franz, M. Self-organized topological state with Majorana fermions. *Phys. Rev. Lett.* 111, 206802 (2013).

- 48. Braunecker, B. & Simon, P. Interplay between classical magnetic moments and superconductivity in quantum one-dimensional conductors: towards a self-sustained topological Majorana phase. *Phys. Rev. Lett.* **111**, 147202 (2013).
- Pientka, F., Glazman, L. & von Oppen, F. Topological superconducting phase in helical Shiba chains. *Phys. Rev. B* 88, 155420 (2013).
- Jiang, X., Xiong, Q., Qian, F., Li, Y. & Lieber, C. M. InAs/InP radial nanowire heterostructures as high electron mobility devices. *Nano Lett.* 7, 3214–3218 (2007).

Acknowledgements

This work was supported by the European Research Council (ERC Grant agreement no. 280043-HybridNano) and by the Agence Nationale de la Recherche (ANR-08-JCJC-0010). R.A. acknowledges support from the Spanish Ministry of Economy and Innovation through grants FIS2009-08744 and FIS2012-33521. The authors thank J-D. Pillet for useful discussions.

Author contributions

E.J.H.L. and S.D.F. conceived the experiment. X.J. grew the semiconductor NWs under C.M.L.'s supervision. E.J.H.L. fabricated the devices and performed all the measurements under S.D.F.'s supervision. R.A. performed the Hartree–Fock calculations, and M.H. carried out the analytical study of the level-repulsion effect. E.J.H.L., S.D.F., R.A. and M.H. analysed and interpreted the results. All authors co-wrote the manuscript.

Additional information

Supplementary information is available in the online version of the paper. Reprints and permissions information is available online at www.nature.com/reprints. Correspondence and requests for materials should be addressed to S.D.F.

Competing financial interests

The authors declare no competing financial interests.

SUPPLEMENTARY INFORMATION

DOI: 10.1038/NNANO.2013.267

Spin-resolved Andreev levels and parity crossings in hybrid superconductor-semiconductor nanostructures

Eduardo J. H. Lee, Xiaocheng Jiang, Manuel Houzet, Ramón Aguado, Charles M. Lieber, and Silvano De Franceschi

MODEL AND HARTREE-FOCK THEORY

As described in the main text, our nanowires are well described by a single-level quantum dot with competing superconducting correlations and on-site Coulomb interactions. A minimal model for describing this experimental configuration is given by a single level Anderson model coupled to a superconducting reservoir with Hamiltonian $H_{QD-S} = H_S + H_T^S + H_{QD}$. Here, H_{QD} models the uncoupled quantum dot, and is given by

$$H_{QD} = \sum_{\sigma = \uparrow, \downarrow} \epsilon_{\sigma} d_{\sigma}^{\dagger} d_{\sigma} + U n_{\uparrow} n_{\downarrow}, \tag{1}$$

where d_{σ}^{\dagger} creates an electron with spin σ on the dot level located at ϵ_{σ} . In the presence of an external magnetic field B, spin-degeneracy is broken and the levels are given by $\epsilon_{\uparrow} = \epsilon_0 - \frac{1}{2}E_Z$ and $\epsilon_{\downarrow} = \epsilon_0 + \frac{1}{2}E_Z$ with $E_Z = g\mu_B B$, being the Zeeman energy. The second term in Eq. (1) describes the local Coulomb interaction for two electrons with opposite spin within the dot $(n_{\sigma} = d_{\sigma}^{\dagger} c_{\sigma})$, where U is the charging energy. H_S describes the uncoupled superconducting lead, modelled by a BCS Hamiltonian

$$H_S = \sum_{k_S \sigma} \xi_{k_S} c_{k_S \sigma}^{\dagger} c_{k_S \sigma} + \sum_{k_S} \left(\Delta c_{k_S \uparrow}^{\dagger} c_{-k_S \downarrow}^{\dagger} + \text{h.c.} \right), \tag{2}$$

where $\xi_{k_S} = \epsilon_{k_S} - \mu_S$ is referred with respect to the chemical potential at the superconducting reservoir μ_S and Δ is the superconducting order parameter. H_T^S describes the coupling between the QD level and the superconductor and has the form

$$H_T^S = \sum_{k_S \sigma} \left(V_{k_S} c_{k_S \sigma}^{\dagger} d_{\sigma} + \text{h.c.} \right).$$

This coupling to the superconducting lead is characterized by the parameter $\Gamma_S = \pi \sum_{k_S} |V_{k_S}|^2 \delta(\omega - \epsilon_{k_S})$. As described in the main text, the competition between the three energy scales U, Δ and Γ_S governs the ground state of the model which can be either a singlet or a doublet. Finally, the experimental setup includes a normal reservoir. We model this by adding two extra terms to the Hamiltonian such that the total model reads $H = H_N + H_T^N + H_{QD-S}$. The first term describes the normal reservoir and reads $H_N = \sum_{k_N,\sigma} \xi_{k_N} c_{k_N\sigma}^{\dagger} c_{k_N\sigma}$, where $c_{k_N\sigma}^{\dagger}$ creates an electron with spin σ at the single-particle energy level $\xi_{k_N} = \epsilon_{k_N} - \mu_N$, with μ_N being the chemical potential at the normal reservoir. The coupling to the normal lead is given by the term

$$H_T^N = \sum_{k_N \sigma} \left(V_{k_N} c_{k_N \sigma}^{\dagger} d_{\sigma} + \text{h.c.} \right),$$

which defines $\Gamma_N = \pi \sum_{k_N} |V_{k_N}|^2 \delta(\omega - \epsilon_{k_N})$. All the relevant quantities for the experiment can be extracted from the QD Green's functions in Nambu space defined as $\hat{G}^r_{\sigma}(t,t') = -i\theta(t-t')\langle \left[\Psi_{\sigma}(t),\Psi^{\dagger}_{\sigma}(t')\right]_{+}\rangle$, where $\Psi_{\sigma} = (d_{\sigma} \ d^{\dagger}_{-\sigma})^T$. In frequency space, the QD Green's function can be formally written as $\hat{G}_{\sigma}^{r}(\omega)^{-1} = \hat{G}_{\sigma}^{r,(0)}(\omega)^{-1} - \hat{\Sigma}_{\sigma}(\omega)$, where $\hat{G}_{\sigma}^{r,(0)}(\omega)$ is the non-interacting dot Green's function in Nambu space and the self-energy $\hat{\Sigma}_{\sigma}$ takes into account both the coupling to the leads and the Coulomb interaction. Of course, the full problem cannot be exactly solved and one needs to resort to approximations. Here, we present calculations using a Hartree-Fock (HF) decoupling of the self-energy [1]. It has been demonstrated that such HF decoupling gives reliable results when benchmarked against more sophisticated methods such as numerical renormalization group [2]. We have opted for the HF treatment as it is able to provide a good qualitative description of the problem while being able to tackle with the cases of finite magnetic field and finite voltage. In analogy to other mean-field approaches, however, it does not capture Kondo correlations which become progressively more important with increasing Γ_S . Nevertheless, the qualitative description of the competition between singlet and doublet states is not affected, as the main role of the Kondo effect is to reduce the extension of the doublet region in the phase diagram [3, 4].

1

The HF selfenergy is obtained by considering the first order diagrams in the Coulomb interaction. Its diagonal components in Nambu space are given by $\Sigma_{11,\sigma}^{HF} = -\Sigma_{22,-\sigma}^{HF} = U\langle n_{-\sigma} \rangle$, where the spin-resolved occupations $\langle n_{\sigma} \rangle = -\frac{1}{\pi} \int d\omega Im G_{11,\sigma}^r(\omega)$ have to be calculated self-consistently. Importantly, also the anomalous self-energies $\Sigma_{12,\sigma}^{HF} = (\Sigma_{21,\sigma}^{HF})^* = -U\langle d_{\uparrow} d_{\downarrow} \rangle$ have to be taken into account. The explicit expression for $\hat{G}_{\sigma}^{r,HF}(\omega)$ reads

$$\hat{G}_{\sigma}^{r,HF}(\omega) = \frac{1}{D(\omega)} \begin{pmatrix} \omega + \epsilon_{-\sigma} + i\Gamma_N + \Gamma_S \frac{\omega}{\sqrt{\Delta^2 - \omega^2}} + U\langle n_{\sigma} \rangle & \Gamma_S \frac{\Delta}{\sqrt{\Delta^2 - \omega^2}} + U\langle d_{\uparrow} d_{\downarrow} \rangle \\ \Gamma_S \frac{\Delta}{\sqrt{\Delta^2 - \omega^2}} + U\langle d_{\uparrow}^{\dagger} d_{\uparrow}^{\dagger} \rangle & \omega - \epsilon_{\sigma} + i\Gamma_N + \Gamma_S \frac{\omega}{\sqrt{\Delta^2 - \omega^2}} - U\langle n_{-\sigma} \rangle \end{pmatrix}.$$
(3)

The Andreev level spectrum of the system is given by the roots of the determinant $D(\omega) \equiv Det[\hat{G}_{\sigma}^{r,HF}(\omega)^{-1}]$, namely by the solutions of

$$(\omega - \epsilon_{\sigma} + i\Gamma_{N} + \Gamma_{S} \frac{\omega}{\sqrt{\Delta^{2} - \omega^{2}}} - U\langle n_{-\sigma} \rangle)(\omega + \epsilon_{-\sigma} + i\Gamma_{N} + \Gamma_{S} \frac{\omega}{\sqrt{\Delta^{2} - \omega^{2}}} + U\langle n_{\sigma} \rangle)$$
$$-(\Gamma_{S} \frac{\Delta}{\sqrt{\Delta^{2} - \omega^{2}}} + U\langle d_{\uparrow} d_{\downarrow} \rangle)(\Gamma_{S} \frac{\Delta}{\sqrt{\Delta^{2} - \omega^{2}}} + U\langle d_{\downarrow}^{\dagger} d_{\uparrow}^{\dagger} \rangle) = 0. \tag{4}$$

The QD spectral function is defined as $A(\omega) = -\frac{1}{\pi} Im Tr[\hat{G}^{r,HF}_{\sigma}(\omega)]$, where the trace includes both spin and Nambu degrees of freedom.

In practice, the results presented below were obtained by discretizing the Fourier space in a finite mesh of size $N = 2^{18}$ with $\omega_i \in [-D, D]$ and cutoff $D = 25\Delta$. Starting from an initial effective mean-field solution $\Sigma_{11,\uparrow} = -\Sigma_{22,\downarrow} = \frac{U}{2}$ [5], we iterate the HF equations until good numerical convergence in the spin-resolved occupations is reached (as a criterium for good convergence, the iteration stops when the relative error between successive occupations in the iteration loop is less than 10^{-5}).

For a given bias voltage $eV = \mu_N - \mu_S$, the conductance across the system is given by $\mathcal{G} = dI/dV$, where the total current can be decomposed into Andreev and quasiparticle contributions, $I = I_A + I_Q$. For voltages $eV \leq \Delta$, the quasiparticle current is zero, $I_Q = 0$, and the only contribution comes from Andreev processes. The Andreev current reads

$$I_A = \frac{2e}{h} \int d\omega [f_N(\omega - V) - f_N(\omega + V)] T_A(\omega), \tag{5}$$

where the Andreev transmission, defined as

$$T_A(\omega) = 4\Gamma_N^2 \sum_{\sigma} |G_{12,\sigma}^{HF}(\omega)|^2, \tag{6}$$

describes processes in which an electron (hole) from the normal side is reflected as a hole (electron) while an extra Cooper pair is created on the superconducting side. For voltages above the gap, also the quasiparticle contribution is finite and is given by:

$$I_Q = \frac{2e}{h} \int d\omega [f_N(\omega - V) - f_S(\omega)] T_Q(\omega), \tag{7}$$

with a quasiparticle transmission defined as

$$T_{Q}(\omega) = 4\Gamma_{N}\Gamma_{S}\theta(|\omega| - \Delta)\frac{|\omega|}{\sqrt{\omega^{2} - \Delta^{2}}}\sum[|G_{11,\sigma}^{HF}(\omega)|^{2} + |G_{12,\sigma}^{HF}(\omega)|^{2} - \frac{2\Delta}{|\omega|}Re\{G_{11,\sigma}^{HF}(\omega)[G_{12,\sigma}^{HF}(\omega)]^{*}\}]. \tag{8}$$

This quasiparticle contribution consists of three processes: 1) conventional tunneling, 2) an electron (hole) in the normal side is converted into a hole (electron) excitation in the superconducting side (branch crossing [6]), and 3) quasiparticle transfer from the normal lead into the superconducting lead, while creating (or annihilating) a Cooper pair as an intermediate state.

In Fig. S1 we show the resulting theoretical dI/dV plots. The full phenomenology discussed in the main text, i.e., (i) the doublet to singlet transition with increasing Γ_S (B=0), (ii) the B-field dependence of Andreev levels, namely their splitting or shift to higher energies depending whether the system is in a singlet or doublet ground state (GS), respectively, and (iii) the field-induced quantum phase transition from a singlet GS to a spin-polarized GS (see middle column), is recovered. In the calculations, we have adjusted the device parameters in order to get the best qualitative agreement between the theory plots and the experimental data shown in Fig. 2 of the main text

 $(U=2.5\Delta,\,\Gamma_S/\Gamma_N=3,\,{\rm and}\,\,\Gamma_S=0.2\Delta,\,0.7\Delta\,\,{\rm and}\,\,0.9\Delta)$. We note that in the simulations, the tunnel coupling to the normal contact, Γ_N , was deliberately enhanced, thereby substantially decreasing the tunnel coupling asymmetry when compared to the experimental value $\Gamma_S/\Gamma_N\approx 100$. By doing this, the numerical convergence of the calculations is significantly improved, especially in proximity of abrupt crossings in the ground state parity [2]. At the same time, the underlying physical picture is not affected, as in our model, Γ_N only impacts the broadening of Andreev levels. The good qualitative agreement between theory and experiment strongly supports our interpretation in terms of spin-resolved Andreev levels and a quantum phase transition.

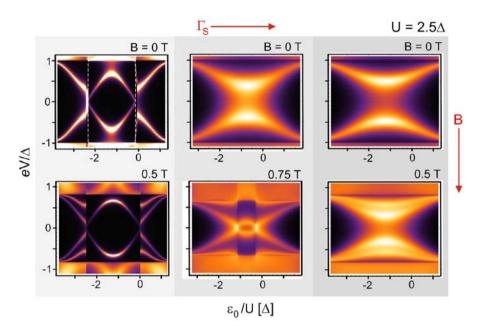


Fig. S 1: Theoretical dI/dV plots calculated by means of a self-consistent Hartree-Fock theory. In all calculations we used $U=2.5\Delta$ and $\Gamma_S/\Gamma_N=1/3$. From left to right, Γ_S was set to 0.2Δ , 0.7Δ and 0.9Δ . The bottom row depicts the effect of an external magnetic field on the sub-gap Andreev levels. Despite the relative simplicity of the Anderson model, the full experimental phenomenology is recovered.

Fig. S2 displays the calculated *B*-dependences of Andreev levels for the cases in which the QD-*S* system is initially in a doublet (left panel) or singlet (right panel) GS. Once again, the theory plots show good qualitative agreement with the experimental data (Fig. 3 of main text). Importantly, the experimentally observed pinning of the QPT peak at zero-bias, resulting from the energy level repulsion effect in combination with the closing of the superconducting gap (Fig. 3c, main text) is reproduced by the numerical calculations (see right panel of Fig. S2).

II. ANALYTIC MODEL FOR ENERGY LEVEL REPULSION

Below we derive a simple expression which describes the level repulsion between the doublet states and the states in the continuum of the superconducting lead at small coupling $\Gamma_S \ll \Delta$, in the regions of gate voltage corresponding to a singlet ground state.

The Hamiltonian for the superconducting lead given by Eq. (2) can be diagonalized after a Bogoliubov transformation,

$$H_S = \sum_{k_S \sigma} \epsilon_{k_S} \gamma_{k_S \sigma}^{\dagger} \gamma_{k_S \sigma}, \tag{9}$$

where $\gamma_{k_S\sigma} = u_{k_S} c_{k_S\sigma} + \sigma v_{k_S} c_{-k_S-\sigma}^{\dagger}$ are the annihilation operators of Bogoliubov quasiparticles with energy $\epsilon_{k_S} = [\Delta^2 + \xi_{k_S}^2]^{1/2}$, and $u_{k_S}, v_{k_S} = [(1 \pm \xi_{k_S}/\epsilon_{k_S})/2]^{1/2}$ are the BCS coherence factors. The projection of the Hamiltonian H_{QD-S} to a subspace of states with energy close to Δ in the leads then reads

$$H_{QD-S} = \sum_{k_S \sigma} \left(\Delta + \frac{\xi_{k_S}^2}{2\Delta} \right) \gamma_{k_S \sigma}^{\dagger} \gamma_{k_S \sigma} + H_{QD} + \frac{1}{\sqrt{2}} \sum_{k_S} \left[V_{k_S} \left(\gamma_{k_S \sigma}^{\dagger} - \sigma \gamma_{k_S - \sigma} \right) d_{\sigma} + \text{h.c.} \right]. \tag{10}$$

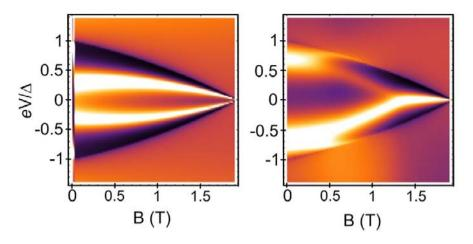


Fig. S 2: Theoretical $dI/dV(B, eV/\Delta)$ plots using the parameters $U/\Delta = 8$, $\epsilon_0/\Delta = -4$ and $\Gamma_S/\Delta = 1.5$ (Γ_N/Γ_S was set to 1/3). The left (right) depicts the *B*-dependence of Andreev levels when the QD-S system is in the singlet (doublet) ground state.

The sums in the r.h.s of this equation are restricted to momenta such that $|\xi_{k_S}| \ll \Delta$, and $u_{k_S}, v_{k_S} \approx 1/\sqrt{2}$.

At vanishing tunnel coupling, the ground state at $\epsilon_{\uparrow} > 0$ is the product state of the BCS ground state in the lead and the empty level in the dot, which we denote $|\emptyset\rangle$. Lowest energy excited states consist of the singly occupied level, $d_{\sigma}^{\dagger}|\emptyset\rangle$, as well as the BCS ground state filled with one Bogoliubov quasiparticle, $\gamma_{k_S\sigma}^{\dagger}|\emptyset\rangle$. When their energies ϵ_{σ} and ϵ_{k_S} are close and the tunnel couplings V_{k_S} are finite, the discrete state on the dot and the continuum of states in the leads hybridize. Then, we may use $|\Psi_{\sigma}\rangle = (Ad_{\sigma}^{\dagger} + \sum_{k_S} B_{k_S} \gamma_{k_S\sigma}^{\dagger})|\emptyset\rangle$ as a variational wavefunction for the excited states with spin σ . From the set of equations

$$(E - \epsilon_{\sigma}) A = \frac{1}{\sqrt{2}} \sum_{k_S} V_{k_S}^* B_{k_S},$$
 (11a)

$$\left(E - \Delta - \frac{\xi_{k_S}^2}{2\Delta}\right) B_{k_S} = \frac{1}{\sqrt{2}} V_{k_S} A, \tag{11b}$$

that determine possible eigenenergies E associated with the wavefunction $|\Psi_{\sigma}\rangle$, we obtain the following equation for the bound state excitation energy $\zeta_{\sigma} \approx E$ of state $|\sigma\rangle$:

$$\zeta_{\sigma} - \epsilon_{\sigma} = -\Gamma_{S} \sqrt{\Delta / [2(\Delta - \zeta_{\sigma})]}. \tag{12}$$

It yields

$$\zeta_{\sigma} \simeq \begin{cases}
\epsilon_{\sigma} - \Gamma_{S} \sqrt{\Delta/[2(\Delta - \epsilon_{\sigma})]}, & \Delta - \epsilon_{\sigma} \gg (\Gamma_{S}^{2} \Delta)^{1/3}, \\
\Delta - (\Gamma_{S}^{2} \Delta/2)^{1/3}, & \epsilon_{\sigma} \simeq \Delta, \\
\Delta - \Gamma_{S}^{2} \Delta/[2(\epsilon_{\sigma} - \Delta)^{2}], & \epsilon_{\sigma} - \Delta \gg (\Gamma_{S}^{2} \Delta)^{1/3}.
\end{cases}$$
(13)

Equation (13) describes the anticrossing (or level repulsion) between the dot state and the BCS continuum. Namely, a bound state forms at all values of ϵ_{σ} ; it gets closer to the edge of the BCS continuum – and the splitting $|\zeta_{\downarrow} - \zeta_{\uparrow}|$ vanishes – as ϵ_{σ} is increased. Note that the excitation energy of the bound state coincides with the Andreev level energy obtained from Eq. (4) at $\Gamma_{S} \ll \Delta$, in the regions near the edge of the continuum spectrum in the lead, where $\langle n_{\uparrow} \rangle = \langle n_{\downarrow} \rangle = 0$ and the last term in the l.h.s gives a negligible correction in $(\Gamma_{S}/\Delta)^{2/3} \ll 1$.

Similarly, when $\epsilon_{-\sigma}$ is close to $-(U+\Delta)$, and the dot is doubly occupied in the ground state $d^{\dagger}_{\uparrow}d^{\dagger}_{\downarrow}|\emptyset\rangle$ at vanishing tunnel coupling, we may use $|\Psi_{\sigma}\rangle = (Ad^{\dagger}_{\sigma} + \sum_{k_S} B_{k_S} \gamma^{\dagger}_{k_S \sigma} d^{\dagger}_{\uparrow} d^{\dagger}_{\downarrow})|\emptyset\rangle$ as a variational wavefunction at finite coupling and obtain the equation

$$\zeta_{\sigma} + \epsilon_{-\sigma} + U = -\Gamma_{S} \sqrt{\Delta/[2(\Delta - \zeta_{\sigma})]}. \tag{14}$$

for $\zeta_{\sigma} \approx E - (2\epsilon + U)$. It is also in correspondence with Eq. (4) in the regions where $\langle n_{\uparrow} \rangle = \langle n_{\downarrow} \rangle = 1$.

III. MAGNETIC FIELD DEPENDENCE OF Δ

The magnetic field dependence of the superconducting gap, Δ , was estimated from the dI/dV vs (B,V) measurement shown in Fig. S3a, which was taken at the center of an even valley. As discussed in the main text, the Andreev levels appear at $eV \pm \Delta$ when the system lies deep inside the singlet GS. Thus, $\Delta(B)$ is readily obtained from the evolution of the sub-gap resonances as a function of B (Fig. S3b). This experimental dependence was used for obtaining the theoretical dI/dV plots at finite B (shown in Figs. 2 and 3 of the main text).

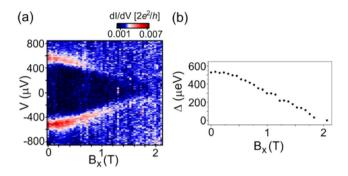


Fig. S 3: (a) dI/dV vs. (B,V) measurement taken at the center of an even valley. (b) Superconducting gap extracted from (a) as a function of B_x .

IV. CHARACTERIZATION OF SECOND S-QD-N DEVICE

Here we present additional data obtained from the device discussed in Figs. 3 and 4 of the main text. The device was first characterized in the normal state (Fig. S4a). To this end, an external magnetic field B=2.5 T was applied above the critical field $B_c\approx 2$ T, driving the vanadium electrical leads across the superconducting transition. The resulting charge stability diagram revealed a split Kondo resonance within the odd-occupied diamond (highlighted by the white arrows). Furthermore, a charging energy $U\approx 4.5$ meV is extracted from the height of the Coulomb diamond, whereas an average tunnel coupling $<\Gamma>\approx 0.8$ meV is estimated from the FWHM of the Coulomb resonances.

The series of dI/dV vs. (V_{pg}, V) plots shown in Fig. S4b (B=0, 0.5 and 0.75 T) depicts the B-field evolution of the sub-gap Andreev levels in the second device. It is noteworthy that the data herein discussed shows a shift of \approx 20 meV in the V_{pg} axis when compared to the corresponding plot in the main text (Fig. 3a). This can be attributed to a local charge rearrangement in the vicinity of the QD which, due to capacitive coupling, effectively results in a small shift of the charge stability diagram. In spite of the shift, the dI/dV features clearly remain unaltered. The data shown in Fig. S4 is qualitatively analogous to the situation discussed in the top (experimental) row of Fig. 2 in the main text. Specifically, at B=0 (left-most panel), the sub-gap resonances cross twice the Fermi level, delimiting the boundaries between the singlet (S) and doublet (D) ground states (GSs). In agreement with the discussion in the manuscript, the Andreev levels split with increasing magnetic field when the system lies in the singlet GS.

V. SUPPLEMENTARY DATA ON ENERGY LEVEL REPULSION EFFECT

Fig. S5 contains further information concerning the energy level repulsion effect discussed in the manuscript. The right panel of Fig. S5a displays an additional dI/dV vs (B,V) measurement taken at the position of the dashed line in the left panel, which is further away from the crossing point than position 2 in Fig. 3a of the main text. As discussed in the manuscript, the B-dependence of the ζ_{\downarrow} peaks deviates from the expected Zeeman splitting of the doublet state, due to the level repulsion of the $|\downarrow\rangle$ state by the continuum of quasiparticle states above the superconducting gap. Fig. S5b demonstrates that this effect becomes more pronounced as the energy of the ζ_{\downarrow} peaks approaches Δ , as expected from theory. The plotted g-factor values were estimated from the slopes of the $\zeta_{\uparrow,\downarrow}$ vs. B data (red circles and blue triangles, respectively). The horizontal dashed line is positioned at $g \approx 5.5$, corresponding to the value estimated from the inelastic cotunneling dI/dV steps in the normal state (shown in Fig. S5c). By its turn, the vertical dashed line signals the position of the singlet-doublet phase boundary. The plot clearly shows how

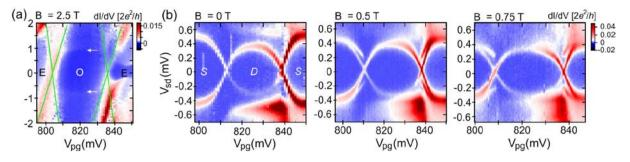


Fig. S 4: (a) Characterization of second device in the normal state (B=2.5 T). The green lines are guides to the eye depicting the limits of the Coulomb diamonds with even (E) and odd (O) occupation. The white arrows highlight inelastic cotunneling steps in dI/dV related to the split Kondo resonance. (b) Effect of B on the Andreev levels observed in the same device. A series of dI/dV vs (V_{pg}, V) plots taken at B=0, 0.5 and 0.75 T is shown. S and D indicate the regions in which the ground state is a singlet or a doublet, respectively.

the g-factor extracted from the ζ_{\downarrow} peaks is strongly suppressed when moving away from the crossing point. The values obtained from the ζ_{\uparrow} peaks, on the other hand, show no significant plunger gate dependence.

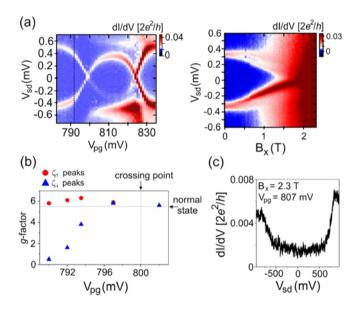


Fig. S 5: (a) Right panel: dI/dV vs. (B,V) plot taken at the position marked by the dashed line in the left panel. The measurement shown in the left panel is the same as that shown in Fig. 3a in the main text. (b) g-factor estimated from ζ_{\uparrow} and ζ_{\downarrow} peaks as a function of V_{pg} . The level repulsion effect is evidenced by the suppressed ζ_{\downarrow} g-factor at positions further away from the crossing point, where the ζ_{\downarrow} peak energy approaches Δ . (c) Inelastic cotunneling dI/dV steps resulting from the field-induced splitting of a spin-1/2 Kondo resonance. This measurement, taken at B=2.3 T, yields a normal state $g\approx5.5$.

VI. SUPPLEMENTARY DATA ON ANGULAR DEPENDENCE OF THE ANDREEV LEVELS AT FINITE ${\cal B}$

To complement the angular dependence data shown in Fig. 4b of the main text, we include here the complete B-field dependences measured at $\theta=0,\pi/2$ (Fig. S6a). The plot shown in the left panel ($\theta=0$) is analogous to the measurement shown in Fig. 4a of the main text. From this, a QPT field $B_{QPT}^x\approx 0.6$ T is estimated. The corresponding QPT measurement at $\theta=\pi/2$ (right panel) shows the same qualitative features, however with two significant differences. The most relevant difference is that the slope of the Andreev levels is reduced, indicating a smaller g-factor. This results in a QPT field $B_{QPT}^y>1$ T. The g-factor anisotropy is highlighted in Fig. S6b, where the data points were extracted from the angular dependence of ζ_{\uparrow} and ζ_{\downarrow} at a field magnitude |B|=0.6 T (data shown in Fig. 4b of the main text). The second difference between the two data plots in Fig. S6a is in the value of

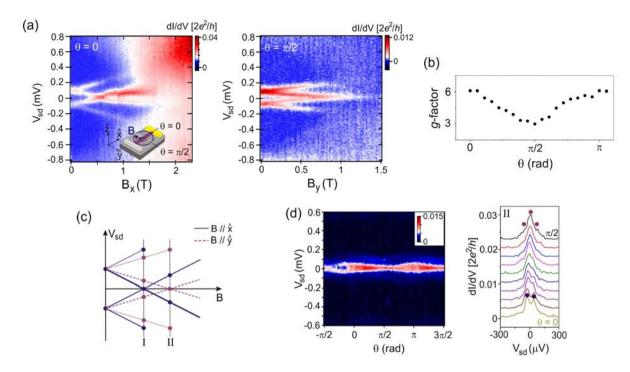


Fig. S 6: (a) *B*-field dependences of the Andreev levels measured at $\theta=0$ (left panel) and $\theta=\pi/2$ (right panel). The inset in the left panel shows the orientation of the field with respect to the nanowire ($\theta=0$ corresponds to *B* aligned parallel to NW). (b) *g*-factor anisotropy measured from the Andreev level splitting at |B|=0.6 T. (c) Schematic diagram summarizing the angular dependence behaviour. Due to the *g*-factor anisotropy, the QPT occurs at different fields for $\theta=0$ (solid blue line) and $\pi/2$ (dashed violet line). Lines I and II highlight the dI/dV features observed when |B| is fixed at $|B_{QPT}^x|$ and $|B_{QPT}^y|$ respectively. (d) Angular dependence measurement taken with $|B|=|B_{QPT}^y|=0.35$ T. Here, the zero-bias QPT peak appears for *B* perpendicular to the nanowire axis. The circles in the line profile plot (right panel) ascribes the measured dI/dV peaks to the Andreev levels shown in (c).

the respective critical fields: $B_c^x \approx 2 \text{T}$ against $B_c^x \approx 1.5 \text{T}$.

The scheme depicted in Fig. S6c summarizes the evolution of the Andreev levels for the longitudinal (solid line) and perpendicular (dashed line) field directions, as deduced from the data in panel (a). For a field amplitude $|B| = |B_{QPT}^x| = 0.6$ T, a zero-bias peak (ZBP) is observed at $\theta = 0$ (or $\theta = \pi$) in correspondence of the blue dot along line I. At $\theta = \pi/2$ (or $\theta = 3\pi/2$), the ZBP is split into two peaks in correspondence of the violet dots along line I. This is indeed the behaviour observed in Fig. 4b of the main text. The scenario is reversed when the field magnitude |B| is fixed at $|B_{QPT}^y|$ (as indicated by line II). Unfortunately, the QPT in the perpendicular direction occurs near the closing of the gap (Fig. S6a). To better visualize the angular dependence of the Andreev levels in the case $|B| = B_{QPT}^y$, the V_{pg} position was moved closer to the singlet-doublet phase boundary, so that the Andreev levels are closer to the Fermi level at B=0. Fig. S6d shows the angular dependence measurement taken at |B|=0.35 T. In this case a ZBP is observed for $\theta=\pi/2$ (or $\theta=3\pi/2$), in correspondence of the violet dot along line II, while a split peak is observed for $\theta=0$ (or $\theta=\pi$), as denoted by the pair of blue dots along line II.

VII. RELEVANCE TO TUNNEL SPECTROSCOPY EXPERIMENTS AIMING AT THE OBSERVATION OF MAJORANA FERMIONS

Following recent theoretical proposals [7, 8], the past years have seen intense experimental efforts for the realization and detection of Majorana fermions (MFs) in hybrid superconductor-semiconductor nanowire devices. These exotic quasiparticles are predicted to arise in hybrid devices consisting of a semiconductor nanowire with strong spin-orbit coupling (e.g., InSb, InAs) coupled to an s-wave superconductor, and in the presence of an external magnetic field, B, applied perpendicular to the Rashba spin-orbit field, B_{SO} . When the Zeeman energy, $E_Z = g\mu_B B$, exceeds the critical value $2\sqrt{\Delta_{ind}^2 + \mu^2}$, where Δ_{ind} is the superconducting gap induced in the NW by the proximity effect and μ is the chemical potential, the NW section underneath the superconductor undergoes a transition into a topological superconducting phase, and zero-energy MF states are formed at its edges. So far, the experimental hunt for MFs

in hybrid devices has predominantly relied on dc transport experiments aiming at the detection of these zero-energy states through ZBPs in the differential conductance [9–13]. In this relatively simple approach, it is essential to understand and rule out all other physical effects that could give rise to ZBPs (e.g., reflectionless tunneling [14], weak antilocalization [15], Kondo effect [16], etc.). Here we extend our discussion on the ZBPs resulting from Andreev levels crossing the Fermi energy under the action of an applied magnetic field. We show that this physical mechanism is particularly relevant since it can produce experimental signatures that can resemble very much those expected from MFs. We aim to highlight such signatures, make comparisons to existing experiments, and provide guidelines to distinguish ZBPs stemming from zero-energy Andreev levels from those due to MFs. Our work deals with QDs with on-site Coulomb repulsion, rather than non-interacting one-dimensional structures, which are required by the proposals on MFs. Yet we wish to emphasize that our conclusions may still hold relevance to existing experiments where, to our view, interactions cannot be ruled out with certainty (we note that the reported ZBPs have amplitudes below the conductance quantum, and that electron localization may arise even at the level of individual barriers formed by a local charge depletion of the nanowire).

ZBPs due to MFs are predicted to follow a characteristic magnetic-field dependence. In superconductor-nanowire devices, a MF ZBP is expected to emerge only for finite fields perpendicular to B_{SO} (due to symmetry arguments, this latter should lie most likely in the device plane perpendicular to the nanowire axis). Therefore, logically, the MF ZBP should disappear when a rotation brings the magnetic field parallel to B_{SO} . For field directions perpendicular to B_{SO} , the ZBP should be stable against further increases in the field magnitude, provided the nanowire is sufficiently long. In this case, the two MF modes located at the ends of the topological nanowire do not overlap, and consequently, remain at zero energy. By contrast, shorter nanowires are expected to display a sizable splitting of the ZBP due to the hybridization of the MF modes. It is predicted that this splitting should be modulated in an oscillatory fashion by variations in the magnitude of the magnetic field [17–19].

Let us now discuss to what extent the just mentioned fingerprints of MF ZBPs can be found in Andreev-level ZBPs.

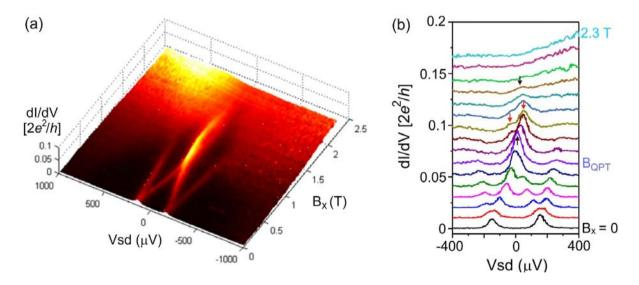


Fig. S 7: (a) $dI/dV(B_x, V)$ taken at a position slightly further from the singlet-doublet crossing as that shown in Fig. 4a (main text). As a result, the QPT ZBP appears at a larger magnetic field ($B_x^{QPT} \approx 0.9$ T). (b) dI/dV(V) line profiles of the dataset shown in (a). With increasing field, a black arrow first highlights the QPT ZBP ($B = B_{QPT}$). A second black arrow indicates another ZBP which results from the "squeezing" of ζ peaks (marked by red arrows) with the closing of the gap. This re-emergence of the ZBP with increasing field qualitatively mimics the oscillatory hybridization of MFs.

A. Emergence of Andreev-level ZBPs at finite field and their stability against B variations.

As shown in Fig. 4 (main text), the observed ZBP persists over a field range $\Delta B_x \approx 150$ mT. This range is consistent with that expected from the finite width w of the Andreev level crossing the Fermi energy, i.e. $\Delta B \approx w/(|g|\mu_B)$. Interestingly, the ZBP reported by Das *et al.* [10] (hybrid devices based on InAs NWs coupled to Al superconducting electrodes), displays features qualitatively very similar to those of Fig. 4 (main text). To emphasize this similarity we show in Fig. S5a a data set of the same type plotted on a three-dimensional color scale similar to the one of Fig. 4a in ref. 10. Thus, let us discuss how far an Andreev-level picture can be fitted to the experimental results of ref. 10.

In Fig. 4a of ref. 10, two dI/dV peaks at $V_{sd}=\pm45~\mu\text{eV}$ are observed at zero magnetic field. These peaks are interpreted as the edges of the induced superconducting gap, Δ_{ind} . The fact that the two peaks approach each other as a result of an applied magnetic field is interpreted as the closure of this gap. Here we consider a different scenario where the two peaks (at B=0) correspond to Andreev levels associated with the transition from a singlet ground-state to a doublet excited state. As discussed in the main text, increasing the field results in the Zeeman splitting of these levels. By carefully looking at Fig. 4a of ref. 10, a splitting may indeed be seen in the data although the split peak moving to higher energies disappears quickly into the edges of the superconducting gap. This seems even clearer in Fig. S12 of the same reference. On the other hand, no splitting is expected in the alternative scenario of a field-driven closure of the induced superconducting gap as confirmed by the numerical calculations in Fig. 4d of ref. 10. Thus, in the Andreev-level picture, the induced gap closure can be interpreted instead as the lowest-energy Zeeman-split level, ζ_{\uparrow} , evolving linearly towards the Fermi energy.

In Fig. 4a of ref. 10, the ZBP appears to extend approximately from 40 to 70 mT. In the Andreev level picture, this corresponds to having $\zeta_{\uparrow} = 0$ at B= 55 mT. Given that $\zeta = 45\mu \text{eV}$ for B=0, we estimate $|g| \approx 14$, a value pretty close to the electron g-factor in bulk InAs. From the energy width of the ZBP we estimate $w \approx 20\mu \text{eV}$. Based on these values, the expected field extension of the ZBP is $\Delta B \approx w/(|g|\mu_B) \approx 25$ mT, which is consistent with the field range estimated from the experimental data. Above 70 mT, the ZBP splits again. As opposed to an interpretation based on coupled MF edge states, this splitting can be readily understood as a result of the fact that increasing B stabilizes the $|\uparrow\rangle$ ground state leading to a sizable and growing excitation energy to the $|-\rangle$ state.

Based on the analysis above, a Zeeman-split Andreev level crossing the Fermi energy results in a ZBP with relatively limited extension, directly proportional to the ratio between its finite life-time broadening (w) and the g-factor. This cannot account for the large magnetic-field robustness of the ZBPs measured in hybrid devices based on InSb nanowires coupled to Nb-based superconducting electrodes. For instance, Mourik et al. [9] reported ZBPs extending over field ranges of several hundred mT, which is quite striking if one considers that g-factors in InSb NW are at least a few times larger than in InAs NWs. As we pointed out in the main text, however, the level repulsion between Andreev levels and the continuum of quasiparticle states can result in a significant stretching of the ZBP. In principle, a similar effect may be expected from other Andreev levels within the superconducting gap, as suggested by recent theoretical works [17, 18, 20, 21]. The data in the left panel of Fig. 3c (main text), provide an experimental demonstration of this effect as confirmed by the numerical simulations in the right panel of the same figure. Following the $|-\rangle \to |\uparrow\rangle$ quantum-phase transition, i.e. for $B > B_{OPT}$, the ζ peaks corresponding to the excitation from $|\uparrow\rangle$ to $|-\rangle$ are repelled by the quasiparticle states at the gap edge. As a result, the split peaks remain squeezed to zero-bias, thus stretching the ZBP up to a several hundred mT, i.e. well beyond the range expected from the w/g ratio. Having said so, the Andreev-level ZBPs observed in the present work exhibit a splitting at lower and, in cases like Fig. S7, higher fields. This characteristic is apparently absent in the ZBPs reported for InSb nanowires contacted by Nb-based superconducting electrodes [9, 13]. This dissimilarity seems to rule out an interpretation of those ZBPs within the simple picture of an Andreev-level pair at the Fermi energy.

B. Dependence of the Andreev-level ZBPs on the field angle.

The suppression of the ZBP when the external field is applied parallel to the spin-orbit field has been considered as one of the strongest indications in favor of a MF interpretation. We note that most of the reported experiments present their angular dependence data by fixing B at a position where the ZBP is visible, and then performing a field rotation at constant field magnitude. As mentioned in the main text, by carrying out our measurement of Andreev-level ZBPs in a similar way, we were able to recover the same qualitative features expected for MFs. As the angle dependence of Andreev-level ZBPs originates from g-factor anisotropy, however, a ZBP is also expected for $B \parallel B_{SO}$, yet at a different field magnitude (see Fig. S6). Thus, we argue that carrying out a full B-dependence also for $B \parallel B_{SO}$ (such as in Fig. S6a), and not simply a field rotation at constant field magnitude, is a useful control experiment to discriminate ZBPs due to MFs from those due to Andreev-levels.

C. Splitting of the ZBP and its magnetic-field induced oscillations.

Recently, a few experimental studies have reported either the splitting of the ZBP with increasing B [10], or a ZBP that appears and vanishes a few times over a large B sweep [12, 13]. These experimental observations have been interpreted as possible evidences of the coupling between MFs at the opposite edges of a nanowire segment with induced topological superconductivity. In the main text we have shown that the Andreev-level ZBP appears at $B = B_{QPT}$, where $\zeta_{\uparrow} = 0$ (Fig. 4a). Either above or below this field, a splitting of the ZBP is observed (Fig. 4a, Fig.S7). Therefore, in the simplest case of a single-level QD considered here, only one ZBP is expected, which is

centered around $B = B_{QPT}$. Still, due to the field-induced suppression of the superconducing gap, the split ζ peaks for $B > B_{QPT}$ converge back to zero-energy, an effect that can resemble like a re-emergence of a ZBP when B approaches to the critical field. (Fig. S7b). In case of a system with more than two Andreev levels in the superconducting gap, i.e., different than the small QD limit considered here, a ZBP may appear and disappear multiple times over a large field range due to different Andreev levels crossing the Fermi energy at different magnetic fields. This scenario has been discussed in recent theoretical works [17, 20].

References

- [1] E. Vecino, A. Martín-Rodero and A. Levy Yeyati, Phys. Rev. B 68 035105 (2003)
- [2] A. Martín-Rodero and A. Levy Yeyati, J. Phys.: Condens. Matter 24 385303 (2012).
- [3] J. Bauer, A. Oguri and A. C. Hewson, J. Phys.: Condens. Matter 19, 486211 (2007).
- [4] T. Meng and S. Florens and P. Simon, Phys. Rev. B 79 224521 (2009).
- [5] J. D. Pillet, C. H. L. Quay, P. Morfin, C. Bena, A. Levy Yeyati and P. Joyez, Nature Phys. 6 965 (2010).
- [6] G.E. Blonder, M. Tinkham and T.M. Klapwijk, Phys. Rev B 25, 4515 (1982).
- [7] R. M. Lutchyn, J. D. Sau and S. Das Sarma, Phys. Rev. Lett. 105 077001 (2010).
- [8] Y. Oreg, Refael, G. and von Oppen, F., Phys. Rev. Lett. 105 177002 (2010).
- [9] V. Mourik, K. Zuo, S. M. Frolov, S. R. Plissard, E. P. A. M. Bakkers and L. P. Kouwenhoven, Science 336 1003 (2012).
- [10] A. Das, Y. Ronen, Y. Most, Y. Oreg, M. Heiblum and H. Shtrikman, Nature Phys. 8 887 (2012).
- [11] M. T. Deng, C. L. Yu, G. Y. Huang, M. Larsson, P. Caroff and H. Q. Xu, Nano Lett. 12 6414 (2012).
- [12] A. D. K. Finck, D. J. van Harlingen, P. K. Mohseni, K. Jung and X. Li, Phys. Rev. Lett. 110 126406 (2013).
- [13] H. O. H. Churchill, V. Fatemi, K. Grove-Rasmussen, M. T. Deng, P. Caroff, H. Q. Xu and C. M. Marcus, arXiv:1304.2407v1 (2013).
- [14] B. J. van Wees, P. de Vries, P. Magnée and T. M. Klapwijk, Phys. Rev. Lett. 69 510 (1992).
- [15] S. Hikami, A. I. Larkin and Y. Nagaoka, Prog. Theor. Phys. 63 707 (1980).
- [16] D. Goldhaber-Gordon, H. Shtrikman, D. Mahalu, D. Abusch-Magder, U. Meirav and M. A. Kastner, Nature 391 156 (1998).
- [17] E. Prada, P. San-José and R. Aguado, Phys. Rev. B 86 180503(R) (2012).
- [18] D. Rainis, J. Klinovaja and D. Loss, Phys. Rev. B 87 024515 (2013).
- [19] S. Das Sarma, J. D. Sau and T. D. Stanescu, Phys. Rev. B 86 220506(R) (2012).
- [20] J. Liu, A. C. Potter, K. T. Law and P. A. Lee, Phys. Rev. Lett. 109 267002 (2012).
- [21] G. Kells, D. Meidan and P. W. Brouwer, *Phys. Rev. B* 86 100503(R) (2012).